IEC Appliance Inlet C14 with Filter





Description

- Panel mount :
- Screw-on mounting front side
- 2 Functions :
- Appliance Inlet Protection class I, Line-filter in standard version
- Quick connect terminals 6.3 x 0.8 mm

See below: Approvals and Compliances

Characteristics

- Compact design with optimal shielding
- All single elements are already wired
- Universal line filter for standard applications
- For applications according IEC/UL 62368-1 we recommend variants with bleed resistor

References

We recommend for new applications the type 5120

Weblinks

pdf data sheet, html datasheet, General Product Information, Approvals, Distributor-Stock-Check, Accessories, Detailed request for product

Newly available variants corresponding to V-Lock mating cordset. The connector is equipped with a notch intended for use with the latching cordset. The cord latching system prevents against accidental removal of the cordset.

| Technical Data | | | |
|--------------------------------------|--|-------------------------|--|
| Ratings IEC | 1 - 10A @ Ta 40 °C / 250 VAC; 50 Hz | Appliance inlet/-outlet | C14 acc. to IEC 60320-1, |
| Ratings UL/CSA | 1 - 10A @ Ta 40 °C / 250 VAC; 60 Hz | | UL 498, CSA C22.2 no. 42 (for cold |
| Leakage Current | standard < 0.5 mA (250 V / 60 Hz) | | conditions) pin-temperature 70 °C, 10A, |
| Dielectric Strength | > 1.7 kVDC between L-N | | Protection Class I |
| | > 2.7 kVDC between L/N-PE Test voltage (2 sec) | Line Filter | Standard version, IEC 60939, UL 1283, CSA C22.2 no. 8 |
| Impulse Withstand Voltage | > 2.5 kV between L-N (CX2) > 5 kV between L/N-PE | MTBF | Technical Details > 3'100'000 h acc. to MIL-HB-217 F |
| Allowable Operation Tempe- rature | -25 °C to 85 °C | | |
| Climatic Category | 25/085/21 acc. to IEC 60068-1 | | |
| IP-Protection | front side IP40 acc. to IEC 60529 | | |
| Protection Class | Suitable for appliances with protection class I acc. to IEC 61140 | | |
| Terminal | Quick connect terminals 6.3 x 0.8 mm | | |
| Panel Thickness S | Screw: max 8mm Mounting screw torque max 0.5Nm | | |
| Material | Thermoplastic, black, UL 94V-0 | | |

Approvals and Compliances

Detailed information on product approvals, code requirements, usage instructions and detailed test conditions can be looked up in Details about Approvals

SCHURTER products are designed for use in industrial environments. They have approvals from independent testing bodies according to national and international standards. Products with specific characteristics and requirements such as required in the automotive sector according to IATF 16949, medical technology according to ISO 13485 or in the aerospace industry can be offered exclusively with customer-specific, individual agreements by SCHURTER.

Approvals

The approval mark is used by the testing authorities to certify compliance with the safety requirements placed on electronic products. Approval Reference Type: KFS

| Approval Logo | Certificates | Certification Body | Description |
|----------------|---------------|--------------------|------------------------------------|
| 10 | VDE Approvals | VDE | Certificate Number: 40004665 (FGS) |
| c FL us | UL Approvals | UL | UR File Number: E72928 (FGS) |

Product standards

Product standards that are referenced

| Organization | Design | Standard | Description |
|--------------|-----------------------|------------------|---|
| IEC. | Designed according to | IEC 60320-1 | Appliance couplers for household and similar general purposes |
| IEC. | Designed according to | IEC 60939 | Passive filters for suppressing electromagnetic interference |
| IEC | Designed according to | IEC 61058-1 | Switches for appliances. Part 1. General requirements |
| (h) | Designed according to | UL 498 | Standard for Attachment Plugs and Receptacles |
| (h) | Designed according to | UL 1283 | Passive filters for suppressing electromagnetic interference |
| CSA Group | Designed according to | CSA C22.2 no. 42 | General Use Receptacles, Attachment Plugs, and Similar Wiring Devices |
| CSA Group | Designed according to | CSA C22.2 no. 8 | Electromagnetic interference (EMI) filters |
| | | | |

Application standards

Application standards where the product can be used

| Organization | Design | Standard | Description |
|--------------|--------------------------------|----------------|--|
| IEC | Suitable for applications acc. | IEC/UL 62368-1 | Audio/video, information and communication technology equipment - Part 1: Safety requirements |

Compliances

The product complies with following Guide Lines

| Details | Initiator | Description |
|--------------------------------|--|---|
| CE declaration of conformity | SCHURTER AG | The CE marking declares that the product complies with the applicable requirements laid down in the harmonisation of Community legislation on its affixing in accordance with EU Regulation 765/2008. |
| UKCA declaration of conformity | SCHURTER AG | The UKCA marking declares that the product complies with the applicable requirements laid down in the British Amendment of Regulation (EC) 765/2008. |
| RoHS | SCHURTER AG | Directive RoHS 2011/65/EU, Amendment (EU) 2015/863 |
| China RoHS | SCHURTER AG | The law SJ / T 11363-2006 (China RoHS) has been in force since 1 March 2007. It is similar to the EU directive RoHS. |
| REACH | SCHURTER AG | On 1 June 2007, Regulation (EC) No 1907/2006 on the Registration, Evaluation, Authorization and Restriction of Chemicals 1 (abbreviated as "REACH") entered into force. |
| | SCHURTER AG | V-Lock system are based on a matching plug-dose combination. The connector is equipped with a notch intended for use with the latching cordset. The cord latching system prevents against accidental removal of the cordset. |
| | CE declaration of conformity UKCA declaration of conformity RoHS China RoHS | CE declaration of conformitySCHURTER AGUKCA declaration of conformitySCHURTER AGRoHSSCHURTER AGChina RoHSSCHURTER AGREACHSCHURTER AG |

Dimension [mm]

Panel cut-out

 $28.5^{+0.5}_{-0.5}$

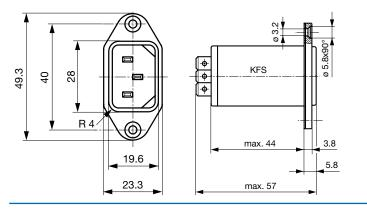
R3

МЗ

21.5 0

40 ±^{0.1}

¥

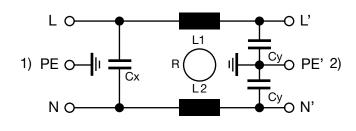


Technical Data of Filter-Components

| Rated Current [A] | Filter-Type | Inductances L [mH] | Capacitance CX [nF] | Capacitance CY [nF] |
|----------------------|-----------------------|-----------------------|------------------------|------------------------|
| 1 | Medical Version (M80) | 2 x 10 | 47 | 0.47 |
| 1 | Medical Version (M5) | 2 x 10 | 47 | - |
| 2 | Medical Version (M5) | 2 x 4 | 47 | - |
| 4 | Medical Version (M5) | 2 x 1.5 | 47 | - |
| 6 | Medical Version (M5) | 2 x 0.8 | 47 | - |
| 10 | Medical Version (M5) | 2 x 0.3 | 47 | - |
| 1 | Standard version | 2 x 10 | 47 | 2.2 |
| 2 | Standard version | 2 x 4 | 47 | 2.2 |
| 4 | Standard version | 2 x 1.5 | 47 | 2.2 |
| 6 | Standard version | 2 x 0.8 | 47 | 2.2 |
| 10 | Standard version | 2 x 0.3 | 47 | 2.2 |

Diagrams

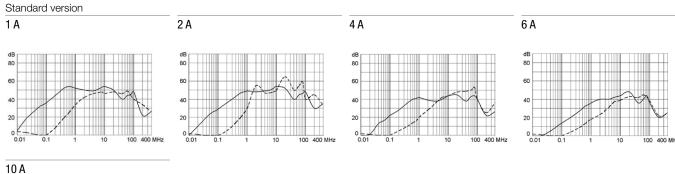
Standard version



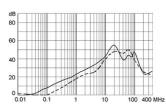
1) Line 2) Load

Attenuation Loss

- - - - 50 Ω differential mode _____ 50 Ω common mode







All Variants

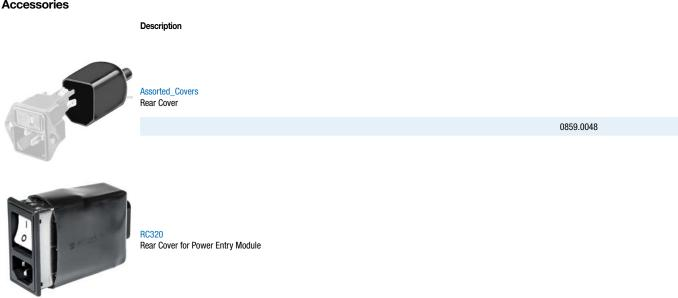
| Туре | Rated Current [A] | Filter-Type | CX Class | V-Lock | Order Number | |
|------|----------------------|-----------------------|----------|--------|--------------|--|
| | | | | | | |
| KFS | 1 | Standard version | X2 | | 4300.5051 | |
| KFS | 2 | Standard version | X2 | | 4300.5052 | |
| KFS | 4 | Standard version | X2 | | 4300.5053 | |
| KFS | 6 | Standard version | X2 | | 4300.5054 | |
| KFS | 10 | Standard version | X2 | | 4300.5055 | |
| KFS | 1 | Medical Version (M5) | Х2 | | 4300.5021 | |
| KFS | 2 | Medical Version (M5) | X2 | | 4300.5022 | |
| KFS | 4 | Medical Version (M5) | X2 | | 4300.5023 | |
| KFS | 6 | Medical Version (M5) | X2 | | 4300.5024 | |
| KFS | 10 | Medical Version (M5) | X2 | | 4300.5025 | |
| KFS | 1 | Medical Version (M80) | X2 | | 4300.5031 | |

Most Popular.

Availability for all products can be searched real-time: https://www.schurter.com/en/info-center/support-tools/stock-checkdistributors

|--|







Cord_retaining_kits Cord retaining strain relief

Countersunk, C

Mating Outlets/Connectors

Category / Description

Appliance Outlet Overview complete

| 4787, Mounting: Screw-on mounting, Appliance Outlet: IEC Solder terminals, 10 A, Suitable for appliances with pro- tection class I | 4787 |
|---|------|
| 4788, Mounting: Snap-in version, Appliance Outlet: IEC Solder / Quick Connect, 10 A, Suitable for appliances with protection class I | 4788 |
| IEC Appliance Outlet F or H, Screw-on Mounting, Front Side, Solder, PCB or Quick-connect Terminal | 5091 |

Connector Overview complete



| 4782 Mounting: Power Cord, 3 x 1 mm ² / 3 x 18 AWG, Cable, Connector: IEC C13 | 4782 |
|---|---------|
| 4785 Mounting: Power Cord, 3 x 1 mm ² / 3 x 18 AWG, Cable, Connector: IEC C13 | 4785 |
| 4300-06 Mounting: Power Cord, 3 x 1 mm ² / 3 x 18 AWG, Cable, Connector: IEC C13 | 4300-06 |
| 4781 Mounting: Power Cord, Cable, Connector: IEC C15 | 4781 |
| 4784 Mounting: Power Cord, 3 x 1 mm ² / 3 x 18 AWG, Cable, Connector: IEC C15 | 4784 |

Mating Outlets/Connectors shuttered



Connector Overview complete

4783 Mounting: Power Cord, 3 x 1 mm^2 / 3 x 18 AWG, Cable, Connector: IEC C13

4783

4700.0003

Power Cord Overview complete

VAC13KS, Overview, V-Lock cord retaining, diverse Connector IEC C13, diverse, black

VAC13KS

